### **UNITED STATES** SECURITIES AND EXCHANGE COMMISSION

Washington, D.C. 20549

### FORM 8-K

CURRENT REPORT **PURSUANT TO SECTION 13 OR 15(D)** OF THE SECURITIES EXCHANGE ACT OF 1934 Date of Report (Date of earliest event reported): February 22, 2023

# Talkspace, Inc. (Exact name of registrant as specified in its charter)

Delaware (State or other jurisdiction of incorporation)

001-39314 (Commission File Number)

622 Third Avenue,

(I.R.S. Employer Identification No.)

10017

New York, New York (Address of principal executive offices)

(Zip Code)

84-4636604

(212) 284-7206

(Registrant's telephone number, including area code)

Not Applicable

(Former name or former address, if changed since last report)

Chec	k the appropriate box below if the Form 8-K is intended to simul	Itaneously satisfy the filing obligation of the re	gistrant under any of the following provisions:									
	Written communications pursuant to Rule 425 under the Securities Act (17 CFR 230.425)											
	Soliciting material pursuant to Rule 14a-12 under the Exchange Act (17 CFR 240.14a-12)											
	Pre-commencement communications pursuant to Rule 14d-2(b) under the Exchange Act (17 CFR 240.14d-2(b))											
	Pre-commencement communications pursuant to Rule 13e-4(c) under the Exchange Act (17 CFR 240.13e-4(c))											
Securities registered pursuant to Section 12(b) of the Act:												
	Title of each class  Common stock, \$0.0001 par value per share	Trading Symbol(s) TALK	Name of each exchange on which registered Nasdaq Global Select Market									
	Warrants to purchase common stock	TALKW	Nasdaq Global Select Market									
Indicate by check mark whether the registrant is an emerging growth company as defined in Rule 405 of the Securities Act of 1933 (§230.405 of this chapter) or Rule 12b-2 of the Securities Exchange Act of 1934 (§240.12b-2 of this chapter). Emerging growth company												
If an emerging growth company, indicate by check mark if the registrant has elected not to use the extended transition period for complying with any new or revised financial accounting standards provided pursuant to Section 13(a) of the Exchange Act.												

#### Item 7.01. Regulation FD Disclosure.

On February 22, 2023, Talkspace, Inc. (the "Company") posted to the Investor Relations page of its website, www.talkspace.com, a presentation to investors regarding the Company in the form of the slides containing the information attached to this Current Report on Form 8-K as Exhibit 99.1 (the "Slides"). The Company may use the Slides, in whole or in part, and possibly with minor modifications, in connection with presentations to investors after such date.

The information contained in the Slides is summary information that is intended to be considered in the context of the Company's Securities and Exchange Commission ("SEC") filings and other public announcements that the Company may make, by press release or otherwise, from time to time. The Company undertakes no duty or obligation to publicly update or revise the information contained in this report, although it may do so from time to time as its management believes is warranted. Any such updating may be made through the filing of other reports or documents with the SEC, through press releases or through other public disclosure.

The information in this Item 7.01, including the information contained in Exhibit 99.1 of this Current Report on Form 8-K, is being furnished hereby and shall not be deemed to be "filed" for the purposes of Section 18 of the Securities Exchange Act of 1934 (the "Exchange Act"), or otherwise subject to the liabilities of such section, nor shall such information be deemed incorporated by reference in any filing under the Securities Act of 1933 or the Exchange Act, except as shall be expressly set forth by specific reference in such a filing.

#### Item 9.01. Financial Statements and Exhibits.

(d) Exhibits

The following Exhibit is submitted herewith:

Exhibit

Number Description

99.1 2022 Fourth Quarter Earnings Presentation posted on February 22, 2023.

104 Cover Page Interactive Data File (embedded within the Inline XBRL document).

### SIGNATURES

Pursuant to the requirements of the Securities Exchange Act of 1934, the registrant has duly caused this report to be signed on its behalf by the undersigned, hereunto duly authorized.

Talkspace, Inc.

Date: February 22, 2023 By: /s/ Jennifer Fulk

Jennifer Fulk

Chief Financial Officer



Feeling better starts with a single message

**2022** Fourth Quarter Earnings Presentation February 22, 2023



### **Disclaimer**

This presentation contains certain forward-looking statements within the meaning of the Private Securities Litigation Reform Act of 1995, as amended. All statements contained in this presentation that do not relate to matters of historical fact should be considered forward-looking, including statements regarding our financial condition, anticipated financial performance, achieving profitability, business strategy and plans, market opportunity and expansion and objectives of our management for future operations. These forward-looking statements generally are identified by the words "anticipate," "believe," "contemplate," "continue," "could," "estimate," "expect," "forecast", "future", "intend," "may," "might", "opportunity", "plan," "possible", "potential," "predict," "project," "should," "strategy", "strive", "target," "will," or "would", the negative of these words or other similar terms or expressions. The absence of these words does not mean that a statement is not forward-looking. Forward-looking statements are predictions, projections and other statements about future events that are based on current expectations and assumptions and, as a result, are subject to risks and uncertainties. Many important factors could cause actual future events to differ materially from the forward-looking statements in this presentation, including but not limited to: our history of losses; the rapid evolution of our business and the markets in which we operate; our ability to continue growing at the rates we have historically grown, or at all; the development of the virtual behavioral health market; a deterioration in general economic conditions as a result of inflation, increased interest rates or otherwise; competition in our industry; and our relationships with affiliated professional entities to provide physician and other professional services. The foregoing list of factors is not exhaustive. You should carefully consider the foregoing factors and the other risks and uncertainties described in under the caption "Risk Factors" in our Annual Report on Form 10-K for the annual period ended December 31, 2021 filed with the Securities and Exchange Commission ("SEC") on February 25, 2022 and in our other documents filed from time to time with the SEC. These filings identify and address other important risks and uncertainties that could cause actual events and results to differ materially from those contained in the forward-looking statements. Forward-looking statements speak only as of the date they are made. Readers are cautioned not to put undue reliance on forward-looking statements, and we assume no obligation and do not intend to update or revise these forward-looking statements, whether as a result of new information, future events, or otherwise. We do not give any assurance that we will achieve our expectations

Certain information contained in this presentation relate to or are based on studies, publications, surveys and other data obtained from third-party sources and the Company's own internal estimates and research. While the Company believes these third-party sources to be reliable as of the date of this presentation, it has not independently verified, and makes no representation as to the adequacy, fairness, accuracy or completeness of, any information obtained from third-party sources, and you are urged not to give undue weight to such thirdparty information. While the Company believes its internal research is reliable, such research has not been verified by any independent source.

This presentation may contain the measure Adjusted EBITDA, Adjusted EBITDA margin, and non-GAAP costs and expenses (including non-GAAP cost of revenue, research and development, sales and marketing, and general and administrative). which are non-GAAP financial measure. For additional information about the measure and a reconciliation to the most closely comparable GAAP measure see the Talkspace Investors Relations website at investors@talkspace.com.

### **Built to Capitalize on Growing**

### **Current Dynamics Shaping Mental Health Access**

• Demand for covered care dominating TAM growth

> Policy makers forcing "mental health parity" from insurers

**Employers** reallocating resources to mental health care to supplement insurance offerings1

- Incidence of people seeking treatment for mental health care continues to rise and stigma continuing to decline<sup>2</sup>
- Awareness that virtual mental health care is highly efficacious and efficient for both the member and the provider

#### THE WALL STREET JOURNAL.



Kathy Hochul Proposes \$1 Billion in New Funding for Mental Health January 10, 2023

### THE WALL STREET JOURNAL.



More Money for Mental-Health Programs Gets Bipartisan Support in Many States February 5, 2023

"The V.A. is doing everything it can, including expanding mental health screenings...[to] get them the help they need. We've got to do more."

- President Joe Biden, State of the Union (2/7/2023)

Willis Towers Watson/MedCity News (January 2023)
 CDC (September 2022).

## **Executing On Our Strategic Priorities**

#### **Payor Revenue Growth**

- Higher conversion and engagement via product improvements
- Expanding covered lives and national payor relationships

#### 2. **Direct-to-Enterprise Growth**

- Scaling growth
- Driving adoption and reducing friction through product innovation

### **Provider Employer-of-Choice**

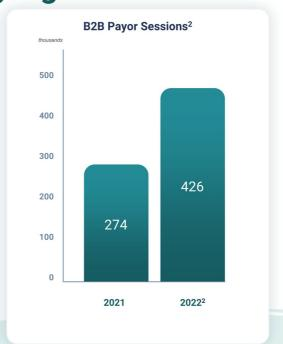
- Growing provider network while maintaining
- Driving higher clinical efficiency, productivity and retention
- Improved clinical platform

#### **Operational Excellence**

- Continued OpEx discipline
- Optimizing media spend to drive member growth
- Best-in-class compliance and controls

## **2022 Performance Highlights**

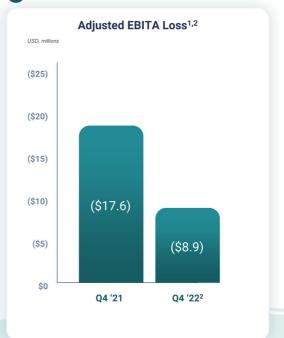




2022 results are unaudited.
Includes sessions from Employee Assistance Programs ("EAP") and Managed Behavioral Health ("MBH").

## **Q4 Performance Highlights**





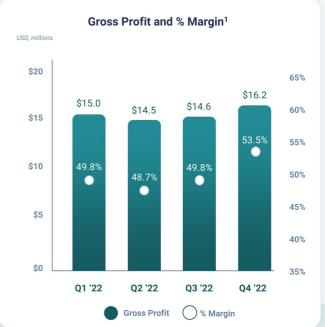
talkspace 6

1) 20

Adjusted EBITDA is a non-GAAP financial measure. For a reconciliation to the most directly comparable GAAP measure, see the appendix to this presentat

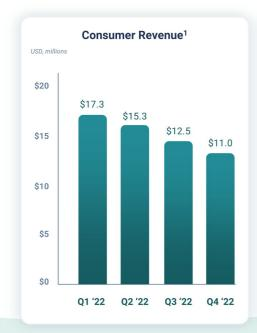
## **Revenue and Gross Profit**



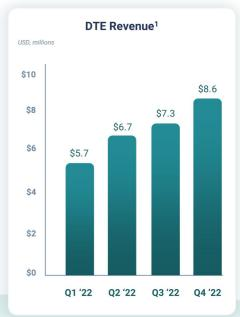


(1) 2022 results are unaudited.
(2) Revenue is presented on an as-reported basis. B2B revenue includes post-session member payments related to MBH, with the exception of 1Q '22.

## **Revenue Categories**





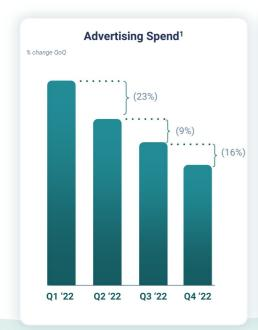


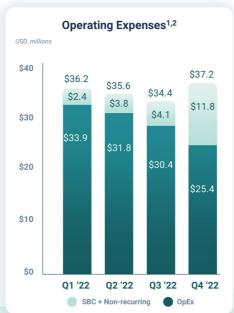
talkspace 8

2022 results are unaudited.

) Revenue is presented on an as-reported basis. Payor revenue includes post-session member payments related to MBH, with the exception of 1Q '22.

## **Operating Expense and Adjusted EBITDA**







## **Operational Excellence**

### Corporate Wide Operational Plan

 Objectives and key results of every employee aligned to strategic priorities

### **Operating Efficiency**

- Disciplined spend in every category
- Rigorously ROIfocused

## Advertising Spend Optimization

- Integrated Payor,
   DTE, and Consumer marketing
- Nimble operations measured and adjusted real-time

### Fit-For-Purpose Compliance and Controls

- Sarbanes Oxley compliance
- Establishing best-inclass processes and controls

### Fiscal Year 2023 and Break-Even Guidance

USD, millions

2023 Guidance<sup>1</sup>

\$125M to \$135M 2023 Revenue

-\$32M to -\$28M 2023 Adjusted EBITDA Loss<sup>2</sup> Break-Even Guidance<sup>1</sup>

**Break-Even Adjusted EBITDA** By the End of H1 2024

\$95M+ Cash Balance At the End of H1 20243

Guidance is based on current market conditions and expectations and what we know today.

Adjusted EBITDA is a non-GAAP financial measure. We do not provide a forward-looking reconciliation of our guidance for adjusted EBITDA as the amount and significance of items required to develop meaningful comparable GAAP financial measures cannot be estimated at this time without urreasonable efforts. These special items could be meaningful.

The guidance does not include any future capital disbursements and litigation costs.

## **Closing Remarks**



Diversified revenue streams capitalizing on growing Mental Health awareness and market



Leading brand driving customer recognition and organic traffic across distribution channels



Improving outcomes and efficiencies from continued product and clinical innovation



Growing provider network and improving clinical platform while maintaining quality



Establishing operational excellence to support future growth with minimal investment



Path to profitability while maintaining strong cash position

## **Appendix**



#### Non-GAAP Financial Measures

In addition to our financial results determined in accordance with GAAP, we believe adjusted EBITDA, a non-GAAP measure, is useful in evaluating our operating performance and is a key performance measure that our management uses to assess our operating performance. Because adjusted EBITDA facilitates internal comparisons of our historical operating performance on a more consistent basis, we use this measure for business planning purposes and in evaluating acquisition opportunities. We also use adjusted EBITDA to evaluate our ongoing operations and for internal planning and forecasting purposes. We believe that this non-GAAP financial measure, when taken together with the corresponding GAAP financial measures, provides meaningful supplemental information regarding our performance by excluding certain items that may not be indicative of our business, results of operations or outlook. We believe that the use of adjusted EBITDA is helpful to our investors as it is a metric used by management in assessing the health of our business and our operating performance. However, non-GAAP financial information is presented for supplemental informational purposes only, has limitations as an analytical tool and should not be considered in isolation or as a substitute for financial information presented in accordance with GAAP.

Some of the limitations of adjusted EBITDA include (i) adjusted EBITDA does not necessarily reflect capital commitments to be paid in the future and (ii) although depreciation and amortization are non-cash charges, the underlying assets may need to be replaced and adjusted EBITDA does not reflect these requirements. In evaluating adjusted EBITDA, you should be aware that in the future we will incur expenses similar to the adjustments described herein. Our presentation of adjusted EBITDA should not be construed as an inference that our future results will be unaffected by these expenses or any unusual or non-recurring items. Our adjusted EBITDA may not be comparable to similarly titled measures of other companies because they may not calculate adjusted EBITDA in the same manner as we calculate the measure, limiting its usefulness as a comparative measure. Adjusted EBITDA should not be considered as an alternative to loss before income taxes, net loss, loss per share, or any other performance measures derived in accordance with U.S. GAAP. When evaluating our performance, you should consider adjusted EBITDA alongside other financial performance measures, including our net loss and other GAAP results.

A reconciliation is provided below for adjusted EBITDA to net loss, the most directly comparable financial measure stated in accordance with GAAP. Investors are encouraged to review our financial statements prepared in accordance with GAAP and the reconciliation of our non-GAAP financial measure to its most directly comparable GAAP financial measure, and not to rely on any single financial measure to evaluate our business. We do not provide a forward-looking reconciliation Adjusted EBITDA guidance as the amount and significance of the reconciling items required to develop meaningful comparable GAAP financial measures cannot be estimated at this time without unreasonable efforts. These reconciling items could be meaningful.

### **Reconciliation of Net Income to Adjusted EBITDA**

We calculate adjusted EBITDA as net loss adjusted to exclude (i) interest and other expenses (income), net, (ii) tax benefit and expense, (iii) depreciation and amortization (iv) stock-based compensation expense, (v) goodwill impairment charge and (vi) certain non-recurring expenses that do not represent our on-going operations, where applicable.

	For the Three Months Ended December 31,				For the Year Ended December 31,			
	2022		2021		2022			2021
(in thousands)								
Net loss	\$	(18,307)	\$	(21,068)	\$	(79,672)	\$	(62,742)
Add:								
Depreciation and amortization		351		515		1,357		1,973
Financial (income), net (1)		(2,851)		(7,528)		(3,740)		(31,228)
Taxes on income		127		18		254		47
Stock-based compensation		2,730		6,821		12,116		27,405
Impairment of goodwill		6,134		_		6,134		_
Non-recurring expenses (2)		2,947		3,677		4,880		3,677
Adjusted EBITDA	\$	(8,869)	\$	(17,565)	\$	(58,671)	\$	(60,868)

1) For the three months ended December 31, 2022, financial income, net, primarily consisted of \$2.7 million in gains resulting from the revaluation of warrant liabilities. For the year ended December 31, 2022, financial income, net, primarily consisted of \$3.1 million in gains resulting from the revaluation of warrant liabilities. For the three months ended December 31, 2021, financial income, net primarily consisted of \$7.9 million in gains resulting from the revaluation of warrant liabilities. For the year ended December 31, 2021, financial income, net primarily consisted of \$36.0 million in gains resulting from the revaluation of warrant liabilities, partially offset by \$4.2 million in warrant issuance costs in connection with the closing of the Business Combination.

<sup>2)</sup> For the three months ended December 31, 2022, non-recurring expenses primarily consisted of a \$5.5 million accrual for estimated litigation expenses, partially offset by one-time savings related to marketing expenses. For the year ended December 31, 2022, non-recurring expenses primarily consisted of a \$5.5 million accrual for estimated litigation expenses; such accrual represents our best estimate of the total cost the Company may incur for settling the outstanding shareholder litigation claims, including federal, state and derivative actions, pursuant to binding agreements reached with the relevant parties, net of insurance proceeds. For the three months and year ended December 31, 2021, non-recurring expenses primarily consisted of severance costs related to the separation of Oren Frank and Roni Frank, co-founders and former executives of the Company, in November 2021.